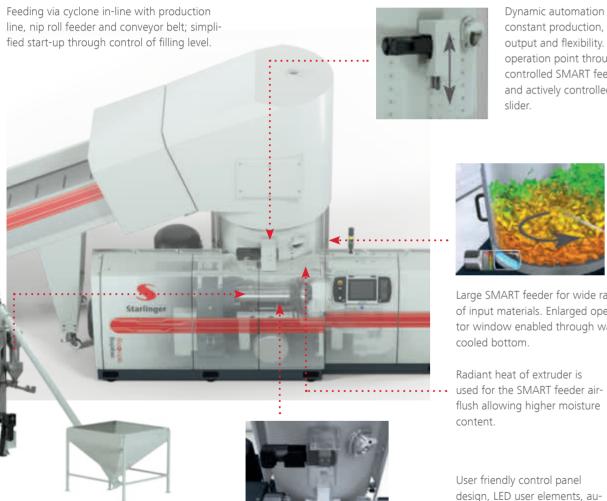
The **rECO** concept is an innovative approach that improves the energy efficiency of the recycling line. The overall energy consumption kW/kg is reduced by approx. 10 %. The benefit for the client is reduced costs, benefit for the environment is reduced carbon footprint.

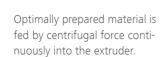
The **rECO** package includes amongst others:

- ▶ New drive concept for the main extruder drive.
- ▶ New drive configuration for SMART feeder.
- ▶ Main motors in IE3 standard.
- ▶ Barrel heating is done with infrared heaters.
- ▶ Energy recovery solutions are optionally available for various process steps.





Side feed compounding with output feedback loop allows up-cycling through exact dosing straight into the extruder.



Dynamic automation package: constant production, higher output and flexibility. Optimal operation point through speed controlled SMART feeder drive and actively controlled input

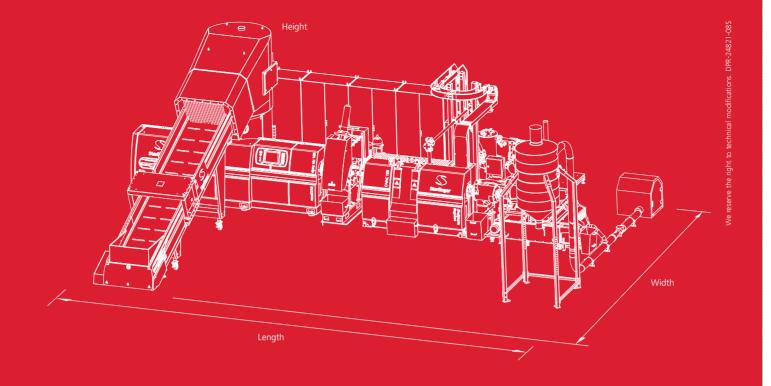


Large SMART feeder for wide range of input materials. Enlarged operator window enabled through water cooled bottom.

Radiant heat of extruder is flush allowing higher moisture content.

User friendly control panel design, LED user elements, automatic start-up and stand-by, one-button start/stop, etc..

Extruder screw and barrel are wear resistant; optionally ultra wear resistant.



Dimensions in mm / inch						recoSTAR dynamic	
Туре	65	85	105	125	145	165	215
Height in mm	3850	3850	4100	4100	4100	4100	4800
Height in inches	150	150	160	160	160	160	189
Width in mm	10000	10000	10000	10000	11000	11000	11000
Width in inches	400	400	400	400	440	440	440
Length (with degassing) in mm	8500	9500	10800	14000	16000	17000	19000
Lenath (with deaassina) in inches	340	380	430	550	630	670	750

Technical Data							R dynamic
Туре	65	85	105	125	145	165	215
Output [kg/h]*	150 – 250	300 – 450	450 – 700	650 – 900	850 – 1200	1000 – 1500	2200 – 2600
Output [lbs/h]*	330 – 550	660 – 990	990 – 1540	1430 – 1990	1870 – 2640	2200 – 3310	4850 – 5730
Energy consumption [kWh/kg]	0.2 - 0.35	0.2 – 0.35	0.2 - 0.35	0.2 - 0.35	0.2 – 0.35	0.2 - 0.35	0.2 - 0.35
Energy consumption [kWh/lb.]	0.09 - 0.16	0.09 - 0.16	0.09 - 0.16	0.09 - 0.16	0.09 - 0.16	0.09 - 0.16	0.09 – 0.16
* without degassing							
SMART feeder							
Diameter [mm]	900	1100	1270	1430	1580	1650	2050
Diameter [inch]	35.5	43.5	50	56.5	62.2	65	81
Drive power [kW]	37/45	75/90	132/160	160/200	160/200/250	200/250	400/500
Extruder							
Screw diameter (L/D) [mm]	65 (24; 40*)	85 (24; 40*)	105 (24; 40*)	125 (24; 40*)	145 (24; 40*)	165 (24; 40*)	215 (24, 40*)
Screw diameter (L/D) [inch]	2.5 (24; 40*)	3.3 (24; 40*)	4.1 (24; 40)	4.9 (24; 40*)	5.7 (24; 40*)	6.5 (24; 40*)	8.5 (24; 40*)
AC drive [kW]	45/55	75/90	110/132	160/200	200/250	250/315/345	405/470/530
* with degassing							
Downstream equipment							
Degassing: vacuum, cascade vacuum, high vacuum	0	0	0	0	0	0	0
Water ring pelletiser	•	•	•	•	•	•	•
Strand/automatic strand pelletiser	alternative						
Underwater pelletiser	alternative						
standard O ontion							

Starlinger & Co. Gesellschaft m.b.H.

Furtherstrasse 47a

T: + 43 2674 808 3101

E: recycling@starlinger.com

recycling.starlinger.com

1060 Vienna, Austria T: + 43 1 59955-0, F: -180

F: + 43 2674 86328



recycling techn@logy



RECYCLING LINE recoSTAR dynamic

for post-consumer waste and production scrap, wide range of applications, inline recycling, superior functionality with **SMART feeder**, dynamic **automation package** for higher output, increased energy efficiency





RECYCLING LINE recoSTAR dynamic recycling techn@logy recycling techn@logy



State-of-the-art recycling technology with extended functionalities such as SMART feeder and dynamic automation package. Designed for processing film, fibres, thermoplastic in-house production scrap and washed post-consumer waste from materials such as PE, PP, PET, PES, PA, PLA, PS, PPS as well as foamed products. The most efficient solution for hygroscopic and wet materials.



The dynamic automation package regulates the ideal tamination and monomers. operation point. Automatic For highly printed, very speed adjustment of rotating humid, hygroscopic and / to increased output. Higher degassing and C-VAC modulevels of humidity can be les are available.

processed.



material and feeds it into the tured in-house. The optional are available. The optional extruder by centrifugal force. degassing extruder purifies the melt from volatile condisc and positioning of load- or organically contaminated or continuous melt filter is controlled intake slider leads input material high-vacuum recommended.



costs for filter screens and operator intervention. In case of higher contamination, a power backflushing



Wear-resistant Extruders Melt filters for continuous The pelletising solutions optimally prepares the input are designed and manufac-removal of solid contaminants are chosen depending on backflushing function reduces

available.



polymer type and preferred pellet shape. In case of automatic strand pelletising, broken strands are automati- is possible. Additives can be cally inserted into the strand added to increase the possipelletiser without operator interference. Alternatively, manual strand, water ring, or underwater pelletising are



The high pellet quality ensures the production of an end-product with the characteristics of the original product. Up to 100 % reuse bilities of reuse by adjusting pellet characteristics.



SMART feeder


for ideal material preparation prior to extrusion through performing simultaneously the following:

S shrink & cut

M mix & homogenize

A active feed & control

R rotate & friction T temperature & dry



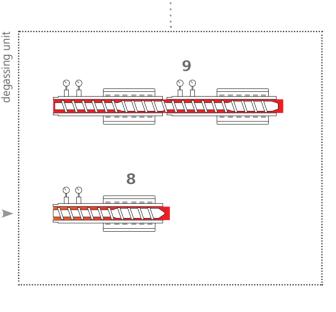
Single-shaft cutter, stand-alone
Conveyor belt with metal detector

recoSTAR dynamic

4. Nip roll feeder

5. Edge trim cyclone6. SMART feeder

7. Extruder



8. Degassing extruder

9. Double degassing extruder
10. Melt filtration, discontinuous

11. Melt filter without backflushing

12. Melt filter with backflushing

11

10



14. Continuous melt filter15. C-VAC degassing extruder with first and second degassing port 18. Automatic strand pelletiser19. Underwater pelletiser (UWP) 20. UWP with inline crystallisation

16. Water ring pelletiser

